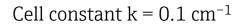
Technical Information **Memosens CLS16E**

Digital conductivity sensor with Memosens technology



Application

Measurements in pure and ultrapure water

Typical applications include:

- Monitoring of ion exchangers
- Reverse osmosis
- Distillation
- Electrodeionization
- WFI (water for injection) in the pharmaceutical industry

Sensors with temperature probes are used in conjunction with conductivity measuring devices that support automatic temperature compensation:

- Liquiline CM442/CM444/CM448
- Liquiline CM42
- Liquiline CM14

The resistivity in $M\Omega \cdot cm$ can also be measured using these transmitters.

Your benefits

- High measuring accuracy as cell constant is individually measured
- Manufacturer inspection certificate stating the individual cell constant
- Hygienic process connections for installation in pipes or flow vessel
- Easy to clean thanks to electropolished surfaces
- Can be sterilized up to 150 °C (302 °F)
- Stainless steel 1.4435 (AISI 316L) meets the highest demands of the pharmaceutical industry
- Certified according to EHEDG, Document 8
- Certificate according to United States Pharmacopeia 87, USP 88 Class VI (optional)
- Inspection certificate EN 10204 3.1 (optional)

Other advantages provided by Memosens technology

- Maximum process safety
- Data security thanks to digital data transmission
- Very easy to use as sensor data are saved in the sensor
- Predictive maintenance can be performed by recording sensor load data in the sensor

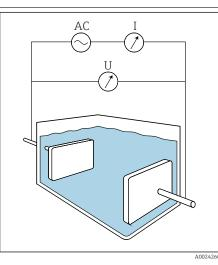


Table of contents

Function and system design Measuring principle Measuring system	3 3 3
Communication and data processing	4
Dependability	4 4 4 4
InputMeasured variablesMeasuring rangesCell constantTemperature compensation	5 5 5 5 5
Power supply	5 5
Performance characteristics	5 5 5 5 5
Installation	5
Environment	6 6 6
Process Process temperature Process pressure Temperature/pressure ratings	6 6 6
Mechanical construction	7 8 8 8 8 8
Certificates and approvals	9 999999999

Other standards and guidelines	10
Ordering information Product page Product Configurator Scope of delivery	10 10
Accessories	10 10 10

Measuring principle



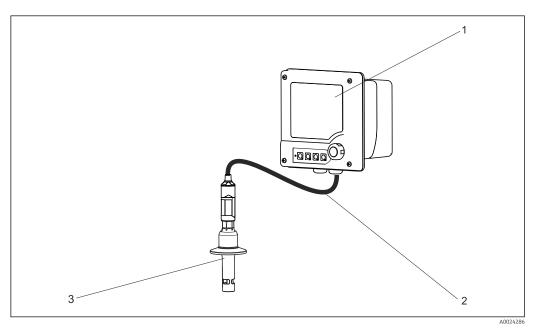
Function and system design

Conductivity of liquids is determined with a measuring arrangement where two electrodes are located in the medium. An alternating voltage that causes a current to flow through the medium is applied at these electrodes. The electrical resistance, or its reciprocal value - conductance G - is calculated based on Ohm's law. The specific conductance $\boldsymbol{\kappa}$ is determined from the conductance value using the cell constant k, which depends on the sensor geometry.

- 1 Conductive measurement of conductivity
- AC Alternating voltage source
- Current intensity measurement I
- U Voltage measurement

Measuring system

- A complete measuring system comprises at least:
- Conductivity sensor Memosens CLS16E
- Transmitter, e.g. Liquiline M CM42
- Measuring cable, e.g. Memosens data cable CYK10



₽ 2 Example of a measuring system (with Memosens sensor)

- Liquiline M CM42 transmitter 1
- Memosens data cable 2
- 3 Memosens CLS16E

Communication and data processing

Communication with the transmitter

Always connect digital sensors with Memosens technology to a transmitter with Memosens technology. Data transmission to a transmitter for analog sensors is not possible.

Digital sensors can store measuring system data in the sensor. These include the following:

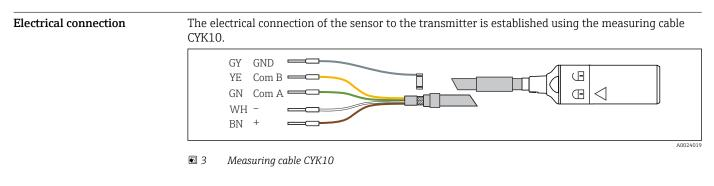
- Manufacturer data
 - Serial number
 - Order code
 - Date of manufacture
- Calibration data
 - Calibration date
 - Cell constant
 - Delta cell constant
 - Number of calibrations
 - Serial number of the transmitter used to perform the last calibration or adjustment
- Operating data
 - Temperature application range
 - Conductivity application range
 - Date of initial commissioning
 - Maximum temperature value
 - Hours of operation at high temperatures

Dependability

Reliability	 Memosens technology digitizes the measured values in the sensor and transmits the data to the transmitter via a . The result: If the sensor fails or there is an interruption in the connection between the sensor and transmitter, this is reliably detected and reported. The availability of the measuring point is reliably detected and reported.
Maintainability	 Easy handling Sensors with Memosens technology have integrated electronics that store calibration data and other information (e.g. total hours of operation or operating hours under extreme measuring conditions). Once the sensor has been connected, the sensor data are transferred automatically to the transmitter and used to calculate the current measured value. As the calibration data are stored in the sensor, the sensor can be calibrated and adjusted independently of the measuring point. The result: Easy calibration in the measuring lab under optimum external conditions increases the quality of the calibration. Pre-calibrated sensors can be replaced quickly and easily, resulting in a dramatic increase in the availability of the measuring point. Thanks to the availability of the sensor data, maintenance intervals can be accurately defined and predictive maintenance is possible. The sensor history can be documented with external data carriers and evaluation programs. Thus, the current application of the sensors can be made to depend on their previous history.
Integrity	 With inductive transmission of the measured value using a non-contact connection, Memosens guarantees maximum process safety and offers the following benefits: All problems caused by moisture are eliminated. Plug-in connection remains free from corrosion Measured value distortion from moisture is not possible. The plug-in system can even be connected under water. The transmitter is galvanically decoupled from the medium. EMC safety is guaranteed by screening measures for the digital transmission of measured values.

	Input	
Measured variables	ConductivityTemperature	
Measuring ranges	Conductivity ¹⁾ 1) In relation to water at 25 °C (77 °F)	40 nS/cm to 500 μ S/cm
	Temperature	-5 to 150 °C (23 to 302 °F)
Cell constant	$k = 0.1 \text{ cm}^{-1}$	
Temperature compensation	Pt1000 (Class A according to IEC 6075	1)

Power supply



Performance characteristics

Uncertainty of measurement	ment Each individual sensor is factory-measured in a solution with approx. 5 μS/cm using a reference measuring system traceable to NIST or PTB. The exact cell constant is entered into the manufacture inspection certificate supplied. The uncertainty of measurement in determining the cell constant is 1.0 %.	
Response time	Conductivity	$t_{95} \le 2 \ s$
	Temperature ¹⁾	$t_{90} \le 9 s$
	1) DIN VDI/VDE 3522-2 (0.3 m/s laminar)	
Measured error	Conductivity	\leq 2 % of reading, in specified measuring range
	Temperature	\leq 0.5 K, in measuring range -5 to 120 °C (23 to 248 °F) \leq 1.0 K, in measuring range 120 to 150 °C (248 to 302 °F)
Repeatability	Conductivity	\leq 0.2 % of reading, in specified measuring range
	Temperature	≤ 0.05 K

Installation

Environment

Ambient temperature	-20 to 60 °C (-4 to 140 °F)
Storage temperature	-25 to +80 °C (-10 to +180 °F)
Degree of protection	IP 68 / NEMA type 6P (1 m water column, 25 °C, 24 h)

Process

Process temperature	Normal operation	-5 to 120 °C (23 to 248 °F)
	Sterilization (max. 45 min)	Max. 150 °C (302 °F) at 6 bar (87 psi) absolute
Process pressure	13 bar (188 psi) absolute, at 20 °C 9 bar (130 psi) absolute, at 120 °C 0.1 bar (1.5 psi) absolute (negative	(248 °F)
Temperature/pressure ratings	$ \begin{bmatrix} [psi] \\ bar \\ 188 - 13 \\ 159 - 11 \\ 130 - 9 \\ 101 - 7 \\ 87 \\ 72 - 5 \\ 43 - 3 \\ 14 - 1 \\ 1.5 - 0. $	

-5

20

60 60 23

60

120 180

100 120 150 [℃] T

300 [°F]

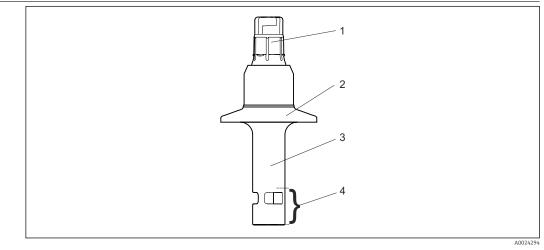
248 240

€ 4 Mechanical pressure-temperature resistance

A Can be sterilized for a short time (45 min.)

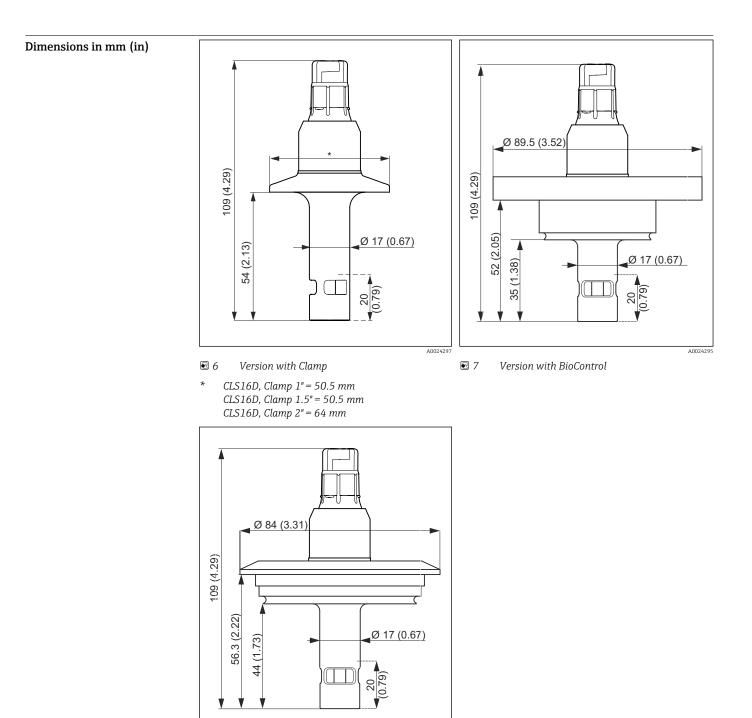
Mechanical construction





₽ 5 Sensor

- 1 Memosens plug-in head
- 2 3 Process connection made of electropolished stainless steel 1.4435 (AISI 316 L) (Clamp, Varivent, BioControl)
- Coaxial measuring electrode made of electropolished stainless steel 1.4435 (AISI 316 L)
- 4 Minimum immersion depth



8 Version with Varivent

Weight	Approx. 0.13 to 0.75 kg (0.29 to 1.65 lbs) depending on version	
Materials (in contact with medium)	Electrodes Seal	Electropolished, stainless steel 1.4435 (AISI 316L) Gasket seal ISOLAST (FFKM)
Process connection	1½", 2" as per ISO 2852 (also suitable for TRI-CLAMP, DIN 32676) Tuchenhagen VARIVENT N DN 50 to 125, DN40 to 125 NEUMO BioControl D50	
Surface roughness	$R_a \le 0.38 \ \mu m$, electropolis	hed

A0024296

Certificates and approvals

Certificates and approvals are optional, i.e. they depend on the product version.

C € mark	EU Declaration of Conformity
	The product meets the requirements of the harmonized European standards. As such, it complies with the legal specifications of the EU directives. The manufacturer confirms successful testing of the product by affixing to it the CE mark.
Hazardous area approvals	CLS16E-BA II 1 G Ex ia IIC T3/T4/T6 Ga
	CLS16E-CI CSA C/US IS Cl. I Div. 1 GP A-D T3/T4/T6 + CSA C/US IS Cl. I Zone 0 AEx ia IIC T3/T4/T6
	CLS16E-GA EAC Ex, 0Ex ia IIC T3/T4/T6 Ga X
	CLS16E-IA Ex ia IIC T3/T4/T6 Ga
	CLS16E-NA NEPSI Ex ia IIC T3/T4/T6 Ga
Hygienic compatibility	EHEDG
	The hygienic process connections are certified in accordance with EHEDG Type EL Class I.
	Regulation (EC) No. 1935/2004
	Meets the requirements of Regulation (EC) No. 1935/2004 The product therefore meets the requirements for materials that come into contact with food.
	FDA
	All materials in contact with the medium meet the requirements of the FDA.
	Chinese standard for food contact materials
	Meets the requirements of the GB4806.1-2016 Standard.
Pharmaceutical compatibility	Compliance with requirements derived from cGMP
	Certificate of conformity for pharmaceutical requirements, confirms conformity with biological reactivity test USP 87, USP 88 Class VI, FDA material conformity, TSE-/BSE-free, surface roughness
	ASME BPE
	Produced according to the criteria of the ASME BPE that is currently valid.
CRN approval	As the sensor can be operated with a nominal pressure greater than 15 psi (approx. 1 bar), it has been registered according to CSA B51 ("Boiler, pressure vessel, and pressure piping code"; category F) with a CRN (Canadian Registration Number) in all Canadian provinces. The CRN can be found on the nameplate.
Test reports	Manufacturer inspection certificate
	Stating the individual cell constant
	Surface roughness test
	Stainless steel surfaces in contact with medium tested to $\leq R_a$ 0.38 $\mu m.$
Additional certification	Inspection certificate in accordance with EN 10204 3.1
	A test certificate 3.1 in accordance with EN 10204 is supplied depending on the version (\rightarrow Product Configurator on the product page).

Other standards and
guidelinesEACThe product has been certified according to guidelines TP TC 004/2011 and TP TC 020/2011 which
apply in the European Economic Area (EEA). The EAC conformity mark is affixed to the product.

Ordering information

Product page	www.endress.com/cls16e
Product Configurator	 On the product page there is a Configure button to the right of the product image. 1. Click this button. The Configurator opens in a separate window.
	 2. Select all the options to configure the device in line with your requirements. In this way, you receive a valid and complete order code for the device.
	3. Export the order code as a PDF or Excel file. To do so, click the appropriate button on the right above the selection window.
	For many products you also have the option of downloading CAD or 2D drawings of the selected product version. Click the CAD tab for this and select the desired file type using picklists.
Scope of delivery	The scope of delivery includes: Sensor in the version ordered Operating Instructions

Accessories

The following are the most important accessories available at the time this documentation was issued.

► For accessories not listed here, please contact your Service or Sales Center.

Measuring cable	 Memosens data cable CYK10 For digital sensors with Memosens technology Product Configurator on the product page: www.endress.com/cyk10
	Technical Information TI00118C
	 Memosens data cable CYK11 Extension cable for digital sensors with Memosens protocol Product Configurator on the product page: www.endress.com/cyk11
	Technical Information TI00118C
Sensor regeneration	Replacement of seals and recalibration in the factory Order No. 51505585
Calibration solutions	 Conductivity calibration solutions CLY11 Precision solutions referenced to SRM (Standard Reference Material) by NIST for qualified calibration of conductivity measuring systems in accordance with ISO 9000 CLY11-A, 74 µS/cm (reference temperature 25 °C (77 °F)), 500 ml (16.9 fl.oz) Order No. 50081902 CLY11-B, 149.6 µS/cm (reference temperature 25 °C (77 °F)), 500 ml (16.9 fl.oz) Order No. 50081903
	Technical Information TI00162C

Calibration set

Conducal CLY421

- Conductivity calibration set (case) for ultrapure water applications
 Complete, factory-calibrated measuring system with certificate, traceable to SRM by NIST and PTB, for comparison measurement in ultrapure water up to max. 20 μ S/cm
- Product Configurator on the product page: www.endress.com/cly421

Technical Information TI00496C/07/EN



www.addresses.endress.com

