

EE75

Highly Accurate Air/Gas Velocity Sensor for Industrial Applications

The EE75 air velocity (v) and temperature (T) sensor is optimized for best measurement results in challenging air flow applications in most various industries.

Outstanding Measurement Performance

With its multipoint v factory adjustment the EE75 meets the highest accuracy requirements. The E+E thin film sensing element employed operates on the hot film anemometer principle, which stands for excellent accuracy from 0.06 m/s (12 ft/min) up to 40 m/s (8000 ft/min) and low angular dependency. The integrated temperature compensation combined with the robust mechanical design, makes the EE75 capable of process temperatures from -40 °C (-40 °F) up to 120 °C (248 °F).



Versatility

The EE75 is available for duct mount as well as with remote probe in various probe lengths. The remote probe types feature different cable lengths and pressure tight versions up to 10 bar (145 psi). The IP65/NEMA 4 rated metal enclosure facilitates easy installation and maintenance. The v and T measured data is available on two current or voltage analogue outputs. In addition to v and T values EE75 calculates the volume flow V' in m³/min or ft³/min.

Configurable and Adjustable

The setup and adjustment of the EE75 can be easily performed using the configuration software and USB interface cable included in the scope of supply.

Features

EE75 Sensor

- » Highly accurate over the entire working range
- » Combined v and T measurement
- » Integrated T compensation
- » Optional display with backlight and menu buttons
- » Easy mounting and maintenance
- » Voltage or current output, selectable
- » Low-flow suppression
- » Calculation of volume flow V'

EE75 Sensing Head and Probe

- » Measuring range from -40 °C (-40 °F) up to 120 °C (248 °F) and 10 bar (145 psi)
- » Accurate measurement of air flows from 0.06 m/s (12 ft/min) up to 40 m/s (8000 ft/min)
- » Low angular dependency
- » Long-term stable



Application Specific Design

- » Duct mount and remote probe types with different probe lengths
- » Pressure tight remote probes up to 10 bar (145 psi)
- » Various cable lengths for remote probe types
- Process connection with stainless steel flange or G1/2" ISO/1/2" NPT thread

Inspection Certificate

» according to DIN EN 10204-3.1 with three v points

Adjustment and Configuration

- v and T adjustment
- » Scalable measuring range
- Selectable output signal
- » Response time
- » Calulation of volume flow

184 www.epluse.com v2.1 / Modification rights reserved EE75



Technical Data

Measurands				
Air velocity	0. 0 /- (0. 400 #/)			
Measuring range	02 m/s (0400 ft/min)			
	010 m/s (02000 ft/min)			
Accuracy ¹⁾	040 m/s (08000 ft/min)			
•				
in air at 25 °C (77 °F) and 1013 hPa (14.7 psi)	1.0.00 m/s (0.0)			
0.062 m/s (12400 ft/min):	± 0.03 m/s (6 ft/min)			
0.1510 m/s (302000 ft/min):	± (0.10 m/s (20 ft/min) + 1 % of mv)			
0.2040 m/s (408000 ft/min):	± (0.20 m/s (40 ft/min) + 1 % of mv)	mv = measured value		
Uncertainty of factory calibration	± 1 % of mv, min. 0.015 m/s (3 ft/min)			
Dependency of inflow angle (α):	< 3 % for α < 20°			
of inflow direction:	< 3 %			
Response time t ₉₀ , typ.	< 1.540 S (Factory setting: 1.5 s, configurable via EE-F	PCS Configuration Software)		
Temperature				
Measuring range	-40120 °C (-40248 °F)			
Accuracy, typ. ²⁾	±0.5 °C (±0.9 °F)			
in air at 25 °C (77 °F)				
Response time t ₉₀ , typ.	10 s			
Temperature dependency electronics, typ.	\pm 0.005 % of mv/K deviating from 25 °C (77 °F)	mv = measured value (v or T		
Temperature dependency probe, typ.	\pm 0.1 % of mv/K deviating from 25 °C (77 °F)	mv = measured value (v or T		
Outputs				
Analogue	$0 - 10 \text{ V}$ $-1 \text{ mA} < I_L < 1$			
	0 - 20 mA / 4 - 20 mA (3-wire)	Load resistance ≤ 350 Ω		
General				
Power supply class III (II) 3)	24 V DC ±20 %			
Current consumption, typ.	< 100 mA			
With display	< 160 mA			
Electrical connection	Screw terminals max. 1.5 mm ² (AWG 16)			
Protection rating enclosure	IP65/NEMA 4			
Material				
Enclosure	Metal (AlSi ₃ Cu)			
Sensing probe	Stainless steel 1.4404			
Sensing head	PBT			
Temperature working range				
Probe cable:	-40105 °C (-40221 °F)			
	\ · · · · · · /			

-40...60 °C (-40...140 °F) -30...60 °C (-22...140°F)

-20...70 °C (-40...158 °F) 0...95 % RH, non-condensing

0...95 %RH non-condensing

included in the scope of supply

Pressure tight up to 10 bar (145 psi)

FCC Part15 Class B ICES-003 Class B

Atmospheric pressure, 700...1300 hPa (10.2...18.9 psi)

EN 61326-1 EN 61326-2-3 Industrial Environment

Configuration software and USB interface cable

Enclosure:

T2, T3:

T26:

Enclosure with display:

Humidity working range

Electromagnetic compatibility

Configuration and adjustment

Pressure range

Storage conditions

EE75 v2.1 / Modification rights reserved www.epluse.com 185

¹⁾ The accuracy statement includes non-linearity, hysteresis and repeatability.

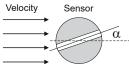
²⁾ T accuracy: at air flows ≥ 0.45 m/s (886 ft/min)

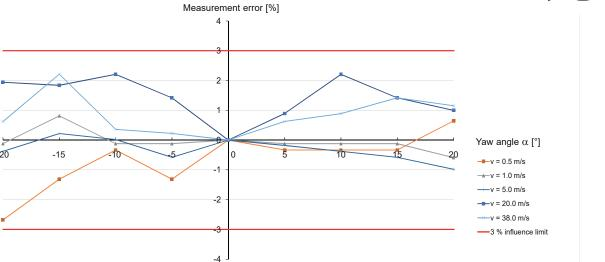
³⁾ USA & Canada: class 2 supply required



Angular Dependency

The innovative design of the probe head minimises the effect of the angle of inflow (yaw angle) on the measuring result. The deviation of the measuring value remains < 3 % up to a yaw angle α of \pm 20° between the direction of inflow and the sensor element's longitudinal axis.

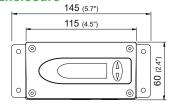


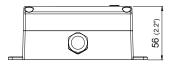


Dimensions

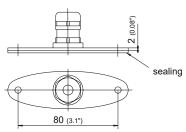
Values in mm (inch)

Enclosure

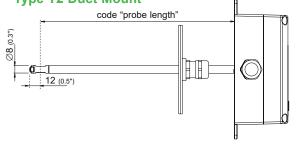




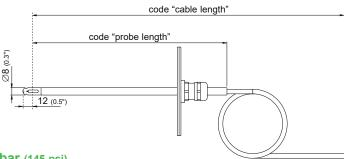
Mounting flange for Types T2 and T3 (included in the scope of supply)



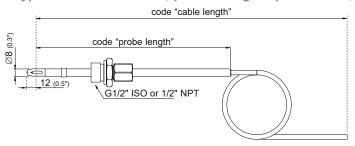




Type T3 Remote Probe



Type T26 Remote Probe, pressure tight up to 10 bar (145 psi)



186 www.epluse.com v2.1 / Modification rights reserved **EE75**

Ordering Guide_

			EE75-		
	Туре	Duct mount Remote probe Remote probe, pressure tight, 10 bar (145 psi)	Т2	Т3	T26
guration	Output ¹⁾	0 - 10 V 4 - 20 mA	A3 A6		
	Measuring range	02 m/s (0400 ft/min) 010 m/s (02000 ft/min) 040 m/s (08000 ft/min)	HV26 HV30	HV23 HV26 HV30	HV30
	Probe length	100 mm (4") 200 mm (7.9") 400 mm (15.8") 600 mm (23.6")	L200 L400	L100 L200 L400 L600	L200 L400 L600
	Cable length	2 m 5 m 10 m		K2 K5 K10	K2 K10
	Display	Without With	no code D2		
	Process connection	G1/2" ISO 1/2" NPT	PA29 PA30		
	Electrical connection	Cable glands 1 plug for power supply and outputs 2 plugs for power supply/outputs and Modbus	no code E4 E6	no code E4 E6	no code
	Output 1 measurand ²⁾	Temperature [°C] Temperature [°F] Air velocity [m/s] Air velocity [ft/min] Volume flow [m³/min] Volume flow [ft³/min]	no code MA2 MA20 MA21 MA89 MA90		
	Scaling 1 low	0 Value	no code SAL <i>Valu</i> e		
	Scaling 1 high	50 Value	no code SAH <i>Valu</i> e		
SOS	Output 2 measurand	Air velocity [m/s] Air velocity [ft/min] Temperature [°C] Temperature [°F] Volume flow [m³/min] Volume flow [ft³/min]	no code MB21 MB1 MB2 MB89 MB90		
	Scaling 2 low	0 Value	no code SBL <i>Valu</i> e		
	Scaling 2 high	Value		SBHValue	
	Medium	Air Nitrogen CO ₂ Argon	no code FU2 FU3 FU7		
	Duct cross section ³⁾	Value in mm²/inch²		DC Value	

EE75 187 v2.1 / Modification rights reserved www.epluse.com

Applies to both outputs
 Measurands for output 1 and output 2 need to be either metric or non-metric
 Only in combination with Volume Flow measurement Mx89: value in mm² / Mx90: value in inch²



Ordering Example

EE75-T26A6HV30L400K10D2PA29SAL-20SAH120SBH20

Remote Probe, pressure tight, 10 bar Type:

Output: 4 - 20 mA

0...40 m/s (0...8000 ft/min) Measuring Range:

Probe length: 400 mm Cable length: 10 m

Display: With Display Process connection: G1/2" ISO cable glands Electrical connection: Output 1 measurand: Temperature °C

Scaling 1 low: Scaling 1 high: Output 2 measurand: -20 °C 120 °C

Air velocity m/s

Scaling 2 low: 0 m/s Scaling 2 high: 20 m/s Medium: Air

Duct cross section: Not applicable

EE75-T2A6HV26L600E4MA21SAH2000MB90SBH2000FU2DC200

Type: Duct mount Output: 4 - 20 mA

Measuring Range: 0...10 m/s (0...2000 ft/min)

Probe length: 600 mm Cable length: Not applicable Display: No Display Process connection: Not applicable

1 plug for power supply and outputs Electrical connection:

Output 1 measurand: Air velocity ft/min

Scaling 1 low: 0 ft/min Scaling 1 high: 2000 ft/min

Output 2 measurand: Volume flow ft³/min

Scaling 2 low: 0 ft³/min Scaling 2 high: 2000 ft³/min Medium: Nitrogen 200 inch2 Duct cross section:

188 **EE75** www.epluse.com v2.1 / Modification rights reserved