

Model Number

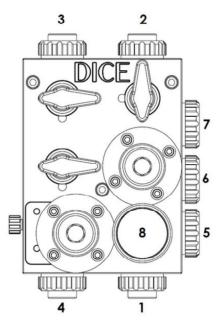
The model number (as purchased) and serial number are engraved on the top of the right side surface of the module.



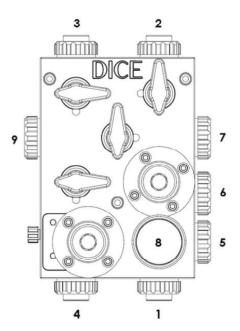
Connection reference numbers

Note: The DICETM DS is only available in the 1/2" version and the DICETM DM is available in both the 1/2" and the 1" version.

DICETM DS



DICETM DM FLOODED SUCTION

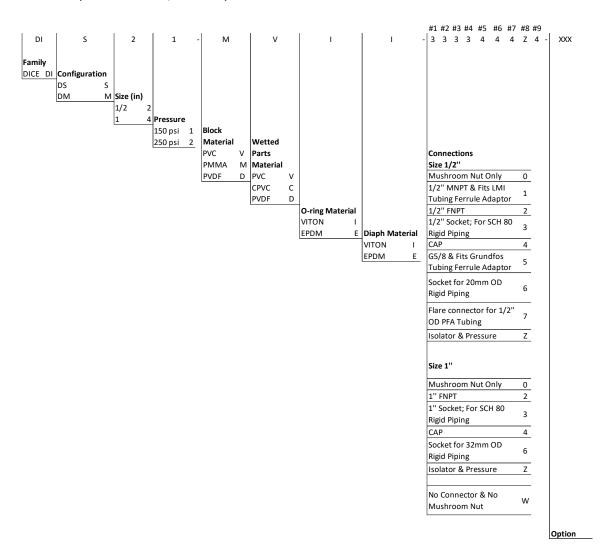




Model Number nomenclature

Example:

DICETM DS (Only available in 1/2"): DIS21-MVII-3333444Z DICETM DM (Available in 1/2" & 1"): DIM21-MVII-3333444Z4



Other standard materials:

- Ball valve handle: ABS or HDPE plastic
- Ball valve Seat: Virgin PTFE
- Bolts, nuts, washers, set screws: 18-8 stainless steel

Note:

- Vented ball valves offered as an option.
- Other materials can be supplied upon request.
- Options will be listed at the end of the Model Number in the option section.



Connectors

As per numbers in *Model Number Nomenclature*

Mushroom Nut Only



1/2" MNPT & Fits LMI Tubing Ferrule Adaptor



*LMI Ferrule Kit included; Refer to LMI tubing connection system information sheet

Connector code: 1

Connector code: 0



Connector code: 2

Socket for SCH 80 Rigid Piping



Connector code: 3







Connector code: 4

G5/8 & Fits Grundfos Tubing Ferrule Adaptor





*Grundfos Ferrule Kit <u>not</u> included; sold separately

Connector code: 5

Socket for Metric Rigid Piping



Connector code: 6

Flare connector for PFA Tubing



*Connection nut <u>not</u> included; sold separately

Connector code: 7

Isolator & Pressure Gauge





Connector code: Z

No Connector & No Mushroom Nut



Connector code: W