temperature





Model ATC-125

Advanced Temperature Calibrator

Wide temperature range

ATC-125 ultra cooler: -90°C to 125°C / -130°F to 257°F

Portable calibration at low temperature

State of the art cooling technology ensures energy efficiency, environmental friendliness and portable calibration

High accuracy

Using the internal reference or the external reference probe. 4-wire True-Ohm-Measurement technology is used

Improved temperature homogeneity

Unique dual-zone block ensures good temperature homogeneity in the critical calibration zone

Cost effective calibration system

Stand-alone operation eliminates the need for secondary equipment and PC. Universal inputs handle multiple type temperature sensors

Timesaving features

Up- and download complete calibration tasks. Auto-stepping, switch testing and many more features make the daily use smooth and fast

Documentation made easy

RS232 communication and JOFRACAL calibration software are included in the standard delivery

Complete marine program

Part of a complete program of marine approved temperature, pressure and signal calibrators; including temperature sensors

PRODUCT DESCRIPTION

The JOFRA ATC-125 ultra cooler is the first dry-block calibrator on the market offering the widest temperature range ever for cooling dry-blocks from 125°C down to -90°C!

The unique free piston stirling cooler technology sets new standards for optimum temperature calibrations in frozen and deep frozen applications.



Features

The JOFRA ATC-125 ultra cooler features a unique technology for optimum performance and superior temperature homogeneity throughout the block at very low temperatures. The ATC-125 has a performance equivalent to a liquid temperature bath and features the widest temperature range for any cooling dry-block on the market today.

The ATC-125 ultra cooler calibrator may be used to perform fully automatic calibration routines without using an external computer. It is also possible to use the computer for full upload and download capabilities. The ATC-125 may also be supplied with inputs for external reference sensors and for sensors-under-test. All ATC calibrators feature RS232 serial communication and the standard delivery also includes the JOFRACAL calibration PC software.

The ATC-125 ultra cooler is part of a serie of calibrators, that includes the ATC-140 (-20 to 140°C) and the ATC-250 (28 to 250°C) available as liquid bath or large diameter dry-block calibrators, and the ATC-156, ATC-157, ATC-320 and ATC-650 dry-block calibarators covering temperature ranges between -45°C and 650°C.

See more about the other ATC-series calibrators at page 5 or at www. jofra.com

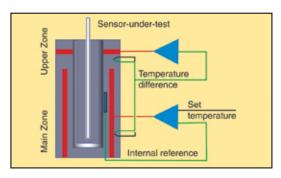


ISO 9001 Manufacturer

Unique temperature performance

The ATC series of calibrators provide precision temperature calibration of sensors; whatever the type or format. This is accomplished through an innovative dual-zone technology.

The JOFRA ATC-125 features dual-zone technology. Each zone is controlled for precision temperature calibration. The homogeneity in the lower part is close to that of a laboratory liquid bath. The lower zone ensures optimum temperature distribution throughout the entire calibration zone. The upper zone compensates for heat loss from the sensor-under-test.



Efficient cooling techniques

The ATC-125 with both heating and cooling capabilities features the FPSC (Free piston stirling cooler) as cooling source.

The FPSC is a Stirling heat pump that uses a small amount helium gas as a heat transport medium, instead of standard refrigerants. The FPSC has an advantage, over traditional cooling systems, both in energy efficiency and environmental friendliness. These advantages are accomplished using state of the art technology and by virtue of being Freon, CFC and HFC free.

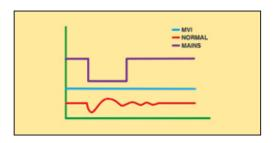
The FPSC has two major moving parts (piston and displacer) that oscillate in a linear motion along the same axis within a single cylinder which is installed in a stainless steel casing. The piston repeatedly compresses and expands the helium gas to cool the tip (cold head) of the extended part of the casing. The FPSC can be used to cool an object down to a temperature between -50°C and -100°C at an ambient temperature condition of 23°C.

The FPSC has a high efficiency. It can be as much as 6 times higher than thermoelectric (Peltier) coolers.

MVI - Improved temperature stability

MVI stands for "Mains power Variance Immunity".

Unstable mains power supplies are a major contributor to on-site calibration inaccuracies. Traditional temperature calibrators often become unstable in production environments where large electrical motors, heating elements, and other devices are periodically cycled on or off. The cycling of supply power can cause the temperature regulator to perform inconsistently leading to both inaccurate readings and unstable temperatures.



The JOFRA ATC-125 calibrator employ the MVI by running on stabilized DC voltage, thus avoiding any stability problems (MVI).


Highest accuracy (model B only)

ATC series calibrators may be supplied with a built-in reference thermometer for use with an external probe. This feature allows one instrument to provide the freedom and flexibility to perform calibrations at the process site while maintaining a high accuracy.

A special 90° angled external reference sensor has been designed to accommodate sensors with a transmitter head, top connector or similar arrangement.

The user can decide whether to read the built-in reference sensor or the more accurate external reference sensor from the calibrator's large, easy-to-read LCD display. The external sensor and the internal sensor are independent of one another. Downloading of reference sensor linearization is done via a personal computer.

Please find more information about JOFRA STS reference sensors in specification sheet: SS-CP-2290 at www.jofra.com.



SET-Follows-TRUE (model B only)

Available on B models only, the "SET-Follows TRUE" makes the instrument tune in until the temperature of the external reference "TRUE" meets the desired "SET" temperature. This is used when it is critical that the temperature of the calibration zone matches the desired temperature when measured with accurate external reference sensors.

This feature is ideal when calibrating gas correctors or other custody transfer applications. It is also extremely useful to calculation procedures.

Reading of sensor-under-test (model B only)

The ATC series model B is equipped with built-in converters (inputs) that enables measurement of virtually any type of temperature sensor including:

- thermostats
- resistance thermometers (RTD)
- thermocouples (TC)
- transmitters
- milliamps (mA)
- voltage (V)

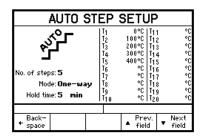
The ATC calibrators can be user-programmed for completely automated temperature calibrations. Once the unit is programmed, the instrument operates itself by performing the configured calibration routine. All calibration data is stored and available for uploading and generating exact calibration certificates or reports.

Switch test (model B only)

Users may perform a thermoswitch test and find "Open", "Closed" and the hysteresis (deadband) automatically. The instrument retains the last five tests.

Auto-stepping

Up to 20 different temperature steps may be programmed including the hold time for each step. Upon completion of an auto step routine, the user can easily read the results for the sensor-under-test. Up to five (5) auto step results are stored.



Easy-to-use, intuitive operation

All instrument settings can be performed from the front panel. The heat source is positioned away from the panel which helps protect the operator.

The ATC keyboard is equipped with five, positive feedback function keys. They correspond to the text in the display and change functionality based on instrument operations. There are also dedicated function keys with permanent functions.

The easy-to-read, backlit display is large with a high contrast that is readible even in high ambient light conditions. The display is easily read from all angles and from a distance without parallax problems. The display also features icons which help identifying instrument conditions and operational steps, making it more intuitive to work with.



Set temperature

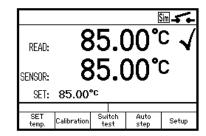
The "Set temperature" feature allows the user to set the exact desired temperature with a resolution of 0.01°.

Enhanced stability

A stability indicator shows when the ATC calibrator has reached the desired temperature and is stable. The user may change the stability criteria, external reference and the sensor-under-test quickly and simply. The stability criteria is the user's security for a correct calibration. A count-down timer is displayed next to the temperature read-out.

Instrument setups

The ATC series allows the user to store up to nine (9) complete instrument setups. You may store all sorts of information including temperature units, stability criteria, use of external reference sensor, resolution, sensor-undertest (SUT), conversion to temperature, display contrast, etc. The setup may be recalled at any time.



Maximum temperature

From the setup menu, the user can select the maximum temperature limit for the calibrator. This function prevents damage to the sensor-under-test caused by the application of excessive temperatures. The feature also aids in reducing drift resulting from extended periods of exposures to high temperatures. This feature can be locked with an access code.

JOFRACAL CALIBRATION SOFTWARE

JOFRACAL calibration software ensures easy calibration of RTD's, thermocouples, transmitters, thermoswithes, pressure gauges and pressure switches. JOFRACAL can be used with JOFRA DPC-500, APC, CPC and IPI pressure calibrators, all JOFRA temperature calibrators, as well as JOFRA AMC900, ASC300 multi signal calibrator and ASM-800 signal multi scanner.



JOFRACAL calibration software may also be used for manual calibrations, as it can be set up to accept manual entry of calibration data together with other liquid baths, ice points or dry-block heat sources.

The calibration data collected may be stored on a PC for later recall or analysis. The ATC calibrator stores the calibration procedure and may be taken out to the process site without using a personal computer.

This allows the ATC calibrator to:

- Operate as a stand-alone instrument, using advanced calibration routines without the assistance of a personal computer on site;
- Prevent unauthorized changes to a calibration routine.
 Personnel who are not authorized to alter a calibration routine cannot do so.

Once all calibrations are completed, the data may be uploaded to the JOFRACAL calibration software for post-processing and printing of certificates. The calibration data collected may be stored on the personal computer for later recall or analysis.

The JOFRACAL temperature calibration software may be donwloaded free of charge from our web-page www.jofra.com.

Please also see more about JOFRACAL calibration software in specification sheet SS-CP-2510, which can be found at www.jofra.com



As found/as left (model B only)

The JOFRA ATC series calibrator automatically handles "As Found/As Left" calibrations. The calibrator stores both results. The first performed calibration is "As found" and the last performed calibration is the "As left", regardless of the number of calibrations/adjustments that may have been made in between.

SYNC output

An output is located directly on the front of the ATC calibrator. This output signals when the instrument is stable and may be used with ancillary devices such as video recorders, digital cameras or as an input to a data logging device. The SYNC output may be useful for automating and documenting your calibrations when calibrating external reading devices.

Calibration (model B only)

Users may perform or read the results of the calibration tasks directly on the instrument. When calibrating an indicating device, users may key in the results during or after the test. Using the "Calibration info" function, the user may view the complete calibration task, including the "Scenario" before the calibration takes place.

Calibration of up to 24 sensors with JOFRA ASM

Using the JOFRA ATC series together with the ASM Advanced Signal Multi-scanner offers a great time-saving automatic solution to calibrate multiple temperature sensors at the same time. The ASM series is an eight channel scanner controlled by the JOFRACAL software on a PC. Up to 3 ASM units can be stacked to calibrate up to 24 sensors at the same time. It can handle signals from 2-, 3- and 4 wire RTD's, TC's, transmitters, thermisters, temperature switches and voltage.

Please also see more in specification sheet SS-CP-2360, which can be found at www.jofra.com

JOFRACAL software

Minimum hardware requirements for JOFRACAL calibration software.

- INTELTM 486 processor
- (PENTIUMTM 800 MHz recommended)
- 32 MB RAM (64 MB recommended)
- 80 MB free disk space on hard disk prior to installation
- Standard VGA (800 x 600, 16 colors) compatible screen
- (1024 x 786, 256 colors recommended)
- CD-ROM drive for installation of the program
- 1 free RS232 serial port

FUNCTIONAL COMPARISON

		25 A	25 B	40 A	40 B	56 A	56 B	57 A	57 B	50 A	50 B	20 A	20 B	50 A	50 B
ATC series		ATC-125	ATC-125	ATC-140	ATC-140 B	ATC-156 A	ATC-156 B	ATC-157	ATC-157	ATC-250 A	ATC-250 B	ATC-320 A	ATC-320 B	ATC-650 A	ATC-650
Temperature	range @ ambient 2	3°C	/ 73°	°F											
-90 to 125°C	-130 to 257°F	X	Х												
-20 to 140°C	-4 to 284°F			Χ	Χ										
-24 to 155°C	-11 to 311°F					Х	Х								
-45 to 155°C	-49 to 311°F							Х	Х						
28 to 250°C	82 to 482°F									Х	Х				
33 to 320°C	91 to 608°F											Х	Х		
33 to 650°C	91 to 1202°F													Х	Х
Temperature	stability														
±0.01°C	±0.018°F					S	S	S	S			S	S		
±0.02°C	±0.036°F			Х	Χ					Х	Х			S	S
±0.03°C	±0.054°F	Х	Х												
Accuracy incl	. external STS refe	erenc	e se	enso	r										
±0.04°C	±0.07°F				X 1		X 1		X 1						
±0.06°C	±0.11°F	Х	Х												
±0.07°C	±0.13°F										X 1		χ ¹		
±0.11°C	±0.2°F														X 1
Accuracy with	n internal referenc	e sei	nsor												
±0.10°C	±0.18°F					S	S								
±0.13°C	±0.23°F							S	S						
±0.18°C	±0.32°F			S	S										
±0.20°C	±0.36°F											S	S		
±0.28°C	±0.50°F									S	S				
±0.30°C	±0.54°F	Х	Х												
±0.35°C	±0.63°F													S	S
Immersion de	epth														
185 mm	7.3 in	Х	Х												
180 mm	7.1 in			X ²	Χ²										
160 mm	6.3 in					Х	Х	Х	Х						
150 mm	5.9 in			Χ³	Χ³					X 4	Х	Х	Х	Х	Х
Insertion tube	diameter														
63.5 mm	2.5 in			Х	Х					Х	Х				
30 mm	1.2 in	Χ	Х			Х	Х					Х	Х	Х	Х
20 mm	0.8 in							Х	Х						

	Model A	Model B
Dual-zone heating/cooling block	•	•
MVI - Mains Variance Immunity (or similar)	•	•
Stability indicator	•	•
Automatic step function	•	•
JOFRACAL Calibration software included as standard	•	•
SYNC output (for external recording device)	•	•
Display resolution 0.01°	•	•
Programmable max. temperature	•	•
Input for RTD, TC, V, mA		•
4-20 mA transmitter input incl. 24 VDC supply		•
All inputs scalable to temperature		•
Automatic switch test (open, close and hysteresis)		•
External precision reference probe input		•
Download of calibration work orders from PC		•
Upload of calibration results (as found & as left)		•
"SET" follows "TRUE"		•

JOFRA ATC-156/157/320/650



For a wider product description of the ATC-156/157/320/650 please see spec. sheet SS-CP-2285, at www.jofra.com

JOFRA ATC-140/250



For a wider product description of the ATC-140 and ATC-250 please see spec. sheet SS-CP-2284 at www.jofra.com

- X = Delivered as standard
- S = Improved specifications (from October 01, 2006)
- 1 Using an external STS reference sensor
- connected to the reference probe input
 Immersion depth for ATC-140 as dry-block
 Immersion depth for ATC-140 as liquid bath
- 4 Immersion depth for ATC-250 as dry-block and as liquid bath

FUNCTIONAL SPECIFICATIONS

Mains specifications

mains specifications
ATC-125
Temperature range
ATC-125 Maximum
Stability
ATC-125
Time to stability (approximate)
ATC-125
Accuracy (model B) with external STS reference sensor
ATC-125 B
Accuracy (model A+B) with internal reference sensor
ATC-125 A+B±0.3°C / ±0.54°F
Resolution (user-selectable)
All temperatures
Radial homogeneity (difference between holes)
ATC-125 0.01°C / 0.02°F
Immersion depth including insulation plug
ATC-125
Well diameter
ATC-12530 mm / 1.18 in
Heating time
-90 to 125°C / -130 to 257°F
Cooling time
125 to 23°C / 257 to 73°F
SYNC output (dry contact)

INPUT SPEC'S (B MODELS ONLY)

All input specifications apply to the calibrator's dry-block running at the respective temperature (stable plus an additional 20 minutes period). Where the input measuring range is out of the calibrator's range, the SET temperature is either MIN. or MAX.

calibrator's range, the OLT temperature is either with. Or who.
Transmitter supply
Output voltage24VDC +10% Output currentMaximum 25 mA
Transmitter input mA
Range 0 to 24 mA Accuracy (12 months)±(0.01% Rdg. ±0.015% F.S.)
Voltage input VDC
Range:
Switch input
Switch dry contacts Test voltage
RTD reference input (B models only)

Accuracy (12 months)±(0.001% rdg. + 0.002% F.S.)				
RTD Type	Temperatu	ire	12 months	
	°C	°F	°C	°F
Pt100	-90	-130	±0.019	±0.034
	-50	-58	±0.020	±0.036
reference	0	32	±0.021	±0.038
	155	311	±0.023	±0.041
	225	437	±0.024	±0.043
	320	608	±0.026	±0.047
	425	797	±0.028	±0.050
	650	1202	±0.032	±0.058
	700	1292	±0.034	±0.061

Type.....4-wire RTD with true ohm measurements¹⁾ F.S. (Full Scale)350 ohm

Note 1: True ohm measurements are an effective method to eliminate errors from induced thermoelectrical voltages



RTD input	
Type of RTD	2-wire
	350 ohm or 2900 ohm
Accuracy (12 months)	
±(0.0059	% rdg. + 0.005% F.S. + 50 mΩ)
Type of RTD	3- or 4-wire
F.S. (range)	350 ohm or 2900 ohm
Accuracy (12 months)	±(0.005% rdg. + 0.005% F.S.)

RTD Type	Temperatu	re	12 months	
	°C	°F	°C	°F
Pt1000	-90	-130	±0.043	±0.077
11000	-50	-58	±0.046	±0.083
	0	32	±0.050	±0.090
	155	311	±0.061	±0.110
	320	608	±0.071	±0.127
	500	932	±0.087	±0.157
Pt500	-90	-130	±0.079	±0.142
1000	-50	-58	±0.083	±0.149
	0	32	±0.087	±0.157
	155	311	±0.100	±0.180
	320	608	±0.111	±0.200
	500	932	±0.130	±0.235
Pt100	-90	-130	±0.051	±0.092
	-50	-58	±0.054	±0.097
	0	32	±0.058	±0.104
	155	311	±0.069	±0.124
	320	608	±0.079	±0.142
	650	1202	±0.106	±0.191
	700	1292	±0.112	±0.202
Pt50	-90	-130	±0.095	±0.171
	-50	-58	±0.098	±0.176
(only in	0	32	±0.103	±0.185
Russian	155	311	±0.116	±0.209
versions)	320	608	±0.128	±0.230
' ' ' ' ' ' ' ' ' ' ' ' ' ' ' ' ' ' '	650	1202	±0.161	±0.290
	700	1292	±0.169	±0.303
Pt10	-50	-58	±0.453	±0.815
	0	32	±0.462	±0.831
	155	311	±0.495	±0.891
	320	608	±0.524	±0.943
	650	1202	±0.610	±1.098
	700	1292	±0.620	±1.116
Cu100	-90	-130	±0.047	±0.085
	-50	-58	±0.050	±0.090
	0	32	±0.052	±0.094
	150	302	±0.060	±0.108
Cu50	-90	-130	±0.087	±0.157
	-50	-58	±0.090	±0.162
	0	32	±0.093	±0.167
	150	302	±0.100	±0.180

If automatic cold junction compensation is used, the specification for CJ is $\pm 0.40^{\circ} C$ ($\pm 0.72^{\circ} F).$

Thermocouple input

Range	78	m۷
F.S. (Full Scale)	78	mV
Accuracy (12 months)	$\pm (0.01\% \text{ rdg.} + 0.005\% \text{ F}$	F.S.)

TC Type	Temperatu	re	12 months	
	°C	°F	°C	°F
E	-90	-130	±0.10	±0.18
	-50	-58	±0.08	±0.14
	0	32	±0.07	±0.13
	155	311	±0.07	±0.13
	320	608	±0.08	±0.14
	650 1000	1202 1832	±0.11 ±0.15	±0.20 ±0.28
J	-90	-130	±0.10	±0.18
O	-50	-58	±0.10	±0.18
	0	32	±0.08	±0.14
	155	311	±0.08	±0.14
	320	608	±0.10	±0.18
	650	1202	±0.12	±0.22
I/	1200 -90	2192 -130	±0.19 ±0.13	±0.34 ±0.24
K	-50	-58	±0.13	±0.20
	0	32	±0.10	±0.17
	155	311	±0.11	±0.20
	320	608	±0.12	±0.22
	650	1202	±0.16	±0.28
	1372	2502	±0.28	±0.50
L	-50	-58	±0.08 ±0.08	±0.14
	155	32 311	±0.08	±0.14 ±0.14
	320	608	±0.10	±0.18
	600	1112	±0.13	±0.23
	900	1652	±0.14	±0.25
Т	-90	-130	±0.14	±0.25
	-50	-58	±0.12	±0.22
	0 155	32 311	±0.10 ±0.09	±0.18
	320	608	±0.09	±0.16 ±0.16
	400	752	±0.10	±0.18
R	-50	-58	±1.31	±2.35
	0	32	±0.78	±1.40
	155	311	±0.50	±0.90
	320	608	±0.42	±0.75
	650 1760	1202 3200	±0.41 ±0.50	±0.74 ±0.90
S	-50	-58	±0.98	±1.77
	0	32	±0.78	±1.40
	155	311	±0.50	±0.90
	320	608	±0.46	±0.83
	650	1202	±0.45	±0.81
D	1768 250	3214 482	±0.52 ±1.57	±0.94 ±2.83
В	320	608	±0.99	±2.03
	650	1202	±0.69	±1.23
	1820	3308	±0.48	±0.86
N	-90	-130	±0.20	±0.35
	-50	-58	±0.16	±0.29
	0	32	±0.15	±0.27
	155 320	311 608	±0.14 ±0.14	±0.25 ±0.25
	650	1202	±0.14	±0.23
	800	1472	±0.17	±0.31
XK	-90	-130	±0.09	±0.16
	-50	-58	±0.07	±0.13
(only in	0	32	±0.06	±0.11
Russian	155	311	±0.06	±0.11
versions)	320 650	608 1202	±0.07 ±0.11	±0.13 ±0.19
	800	1472	±0.11	±0.19
U	-90	-130	±0.16	±0.29
_	-50	-58	±0.12	±0.21
	0	32	±0.10	±0.18
	155	311	±0.09	±0.16
	320	608	±0.09	±0.18
	600	1112	±0.10	±0.18

PHYSICAL SPECIFICATIONS

Instrument dimensions (L x W x H)
ATC-125 506 x 156 x 449 mm / 19.92 x 6.14 x 17.68 in
Instrument weight
ATC-12518,8 kg / 41.45 lb
Insert dimensions
ATC-125 outer diameter
22,0 mm / 0.87 in ATC-125 length150 mm / 5.91 in
Weight of non-drilled insert (approximate)
ATC-125290 g / 10.2 oz

Shipping (including optional carrying case)

ATC-12536.9 kg / 81.2 lb Size: L x W x H690 x 640 x 420 mm / 27.2 x 25.2 x 16.2 in

Shipping (without carrying case)

ATC-12523.5 kg / 51.8 lb Size: L x W x H.. 660 x 430 x 320 mm / 26 x 16.9 x 12.6 in

Shipping (carrying case only)

Weight:16.8 kg / 37 lb Size: L x W x H690 x 640 x 420 mm / 27.2 x 25.2 x 16.2 in

Miscellaneous

Serial data interface	RS232 (9-pin male)
Operating temperature	
Storage temperature	
Humidity	
Protection class	
DNV Marine Approval, Certificate	e noA-10384

STANDARD DELIVERY

- ATC dry-block calibrator (user specified)
- Mains power cable (user specified)
- Traceable certificate temperature performance
- Insert (user specified)
- Set of matching insulation plugs
- Set of rubber cones for insulation plug
- Tool for insertion tubes
- RS232 cable
- JOFRACAL calibration software
- AMETRIM-ATC software to adjust the ATC series
- User manual
- Reference manual (English)

Model B instruments contain the following extra items:

- Test cables (2 x red, 2 x black)
- Traceable certificate input performance

ACCESSORIES

105496 125068 125066	Thermal Protection Shield Support rod set for sensors, 2 gribs, 2 fixtures Extra fixture for sensor grib
125067 122771	Extra sensor grib
	Mini-Jack Connector for stable relay Output
120516	Thermocouple Male Plug - Type J - Black
120517	Thermocouple Male Plug - Type K - Yellow
120514	Thermocouple Male Plug - Type N - Orange
120515	Thermocouple Male Plug - Type T - Blue
120518	Thermocouple Male Plug - Type R / S - Green
120519	Thermocouple Male Plug - Type Cu-Cu - White
122801	Cable 0.5 m with LEMO/LEMO connectors
122823	2 m Cable Female Banana to LEMO connection
125002	Edge port Converter with 4 pcs of RS232 ports
126234	Set of 3 pcs insulation plugs / 4mm ref. Hole
	* Hole size 6, 10 and 15 mm
126240	Set of 3 pcs insulation plugs / 1/4 in ref. Hole
	* Hole size 6, 10 and 15 mm

Support rod set (Optional) - 125068

Support rod for sensors to be mounted on all JOFRA dry-block calibrators. Holds the sensor under test in their position, while calibrating. Includes 2 sensors grips and 2 fixtures for sensor gribs.



Set of rubber cones (Optional) - 126280

When the ATC-125 is set to a sub-zero temperature it is necessary to use an insulation plug on top of the well (delivered as standard). If some of the holes in the insulation plug are not used. it is recommendable to use the rubber cones (delivered as standard). This will minimize the amount of water condensation in the well.



Carrying case (Optional) -126304

The optional protective carrying case ensures safe transportation and storage of the instrument and all associated equipment.

The carrying case has builtin wheels and a handle, which ensures an easy and comfortable transportation of the instrument.



PREDRILLED INSERTS FOR ATC-125 - 4 MM REFERENCE HOLE

JOFRA dry-block insert compatibility and materials:

ATC-125 = ATC-155 = ATC-156 (made of aluminum)

All specifications on hole sizes are referring to the outer diameter (OD) of the sensor-under-test.

The correct clearance size is applied in all predrilled inserts.

Spare part no. for predrilled inserts with 4 mm reference hole		
Probe diameter	Insert code ¹	Insert
3 mm	003	105623
4 mm	004	105625
5 mm	005	105627
6 mm	006	105629
7 mm	007	105631
8 mm	008	105633
9 mm	009	105635
10 mm	010	105637
11 mm	011	105639
12 mm	012	105641
13 mm	013	105643
14 mm	014	105645
15 mm	015	105647
Package of the above inserts		124697
Set of insulation plugs for 4 mm reference hole		126234

Reference sensor
(ATC-125)

4 mm

Spare part no. for predrilled inserts with 4 mm reference hole			
Probe diameter	Insert code ¹	Inserts	
1/8 in	125	105677	
3/16 in	187	105679	
1/4 in	250	105681	
5/16 in	312	105683	
3/8 in	375	105685	
7/16 in	437	105687	
1/2 in	500	105689	
9/16 in	562	105691	
Package of the above inserts		124698	
Set of insulation plugs for 4 mm reference hole		126234	

Note: All inserts (metric and inches) are supplied with a hole for

the 4 mm OD reference probe.

Note: Remember to use matching insulation plugs.

Note 1: Use the insert code, when ordered as the standard insert

together with a new calibrator.



ATC-125 B and ATC-320 B

PREDRILLED INSERTS FOR ATC-125 - 1/4 IN REFERENCE HOLE

Spare part no. for predrilled inserts with 1/4 in (6.35 mm) reference hole		
Probe diameter	Insert code 1	Insert
3 mm	803	125260
4 mm	804	125262
5 mm	805	125264
6 mm	806	125266
7 mm	807	125268
8 mm	808	125270
9 mm	809	125272
10 mm	810	125274
11 mm	811	125278
12 mm	812	125280
13 mm	813	125282
14 mm	814	125284
15 mm	815	125286
Package of the above inserts		125389
Set of insulation plugs for 1/4 in (6.35 mm) reference hole		126240

Reference sensor
(ATC-125 A/B)

1/4 in

Spare part no. for predrilled inserts with 1/4 in (6.35 mm) reference hole		
Probe diameter	Insert code ¹	Insert
1/8 in	901	125297
3/16 in	902	125299
1/4 in	903	125301
5/16 in	904	125304
3/8 in	905	125306
7/16 in	906	125308
1/2 in	907	125310
9/16 in	908	125312
Package of the above inserts		125392
Set of insulation plugs for 1/4 in (6.35 mm) reference hole		126240

Note: All inserts (metric and inches) are supplied with a hole for

the 1/4 in OD reference probe.

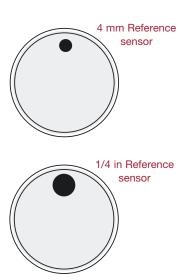
Note: Remember to use matching insulation plugs.

Note 1: Use the insert code, when ordered as the standard insert

together with a new calibrator.

UNDRILLED INSERTS FOR ATC SERIES

	Insert
5-pack, undrilled inserts	122720
5-pack, undrilled inserts with a 4 mm hole for the reference probe	122722
5-pack, undrilled inserts with a 1/4 in hole for the reference probe	125288
Undrilled insulation plugs	126040



MULTI-HOLE INSERTS FOR ATC-125 - METRIC (MM)

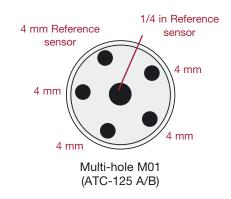
Spare part no. for multi-hole inserts - metric (mm)		
Insert code ¹	Insert	
M01	126272	
M02	126273	
M03	126274	
M04	126275	

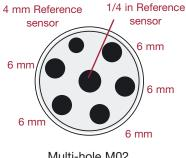
Note: All multi-hole inserts (metric and inches) for ATC-125 are supplied with a matching insulation plug.

Note: Remember to use matching insulation plugs.

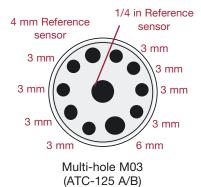
Note 1: Use the insert code, when ordered as the standard insert

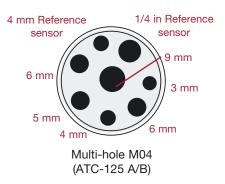
together with a new calibrator.





Multi-hole M02 (ATC-125 A/B)





MULTI-HOLE INSERTS FOR ATC-125 - IMPERIAL (INCH)

Spare part no. for multi-hole inserts - imperial (inch)	
Insert code ¹	Insert
M05	126276
M06	126277

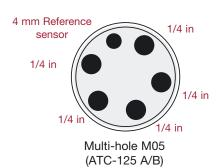
Note: All multi-hole inserts (metric and inches) for ATC-125

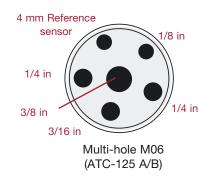
are supplied with a matching insulation plug. Remember to use matching insulation plugs.

Note: Remember to use matching insulation plugs.

Note 1: Use the insert code, when ordered as the standard

insert together with a new calibrator.





ORDERING INFORMATION

Order number		r	Description Base model number
ATC125	A		ATC-125 series, -90 to 125°C (-130 to 257°F) Model version Basic model (no sensor-under-test or reference probe input)
E	3		Including sensor-under-test and reference probe input
	115 230		Power supply (US deliveries 60 Hz only) 115VAC 230VAC
A B C D E F G H		B C D E F G H	Mains power cable type European, 230V, USA/CANADA, 115V UK, 240V South Africa, 220V Italy, 220V Australia, 240V Denmark, 230V Switzerland, 220V Israel, 230V
		xxx	Insert type and size 1 x Insert is included in the standard delivery (please see the previous insert pages for the right insert codes)
		F G H	Calibration certificate NPL Traceable temperature certificate (standard for Europe, Asia, Australia and Africa) NIST traceable temperature certificate (standard for Americas) Accredited certificate (optional)
			Options Carrying case 4 mm 90° angled STS-100 reference probe with accredited certificate in temperature range: -90°C to 125°C / -130°F to 257°F No option used

ATC125B230AM01FX Sample order number

JOFRA ATC-125 B with standard accessories, 230VAC, European power cord, multihole insert type M01, and NPL traceable temperature certificate.



AMETEK Calibration Instruments

is one of the world's leading manufacturers and developers of calibration instruments for temperature, pressure and process signals as well as for temperature sensors both from a commercial and a technological point of view.

JOFRA Temperature Instruments

Portable precision thermometers. Dry-block and liquid bath calibrators: 4 series, with more than 25 models and temperature ranges from -90° to 1205°C / -130° to 2200°F. All featuring speed, portability, accuracy and advanced documenting functions with JOFRACAL calibration software.

JOFRA Pressure Instruments

Convenient electronic systems ranging from -1 to 1000 bar (25 inHg to 14,500 psi) multiple choices of pressure ranges, pumps and accuracies, fully temperature-compensated for problem-free and accurate field use.

JOFRA Signal Instruments

Process signal measurement and simulation for easy control loop calibration and measurement tasks - from handheld field instruments to laboratory reference level bench top instruments.

JOFRA / JF Marine Instruments

A complete range of calibration equipment for temperature, pressure and signal, approved for marine use.

FP Temperature Sensors

A complete range of temperature sensors for industrial and marine use.

M&G Pressure Testers

Pneumatic floating-ball or hydraulic piston dead weight testers with accuracies to 0.015% of reading.

M&G Pumps

Pressure generators from small pneumatic "bicycle" style pumps to hydraulic pumps generating up to 1,000 bar (15,000 psi).

...because calibration is a matter of confidence



Headquarters:

AMETEK Denmark A/S Gydevang 32-34 • 3450 Allerød • Denmark Tel: +45 4816 8000 • ametek@ametek.dk

Sales & Service:

Europe, Asia, Africa, Middle East and South America

Information in this document is subject to change without notice ©2007, by AMETEK, Inc., www.ametek.com. All rights reserved.

Pub code SS-CP-2282-US Issue 0807

www.ametekcalibration.com www.jofra.com

Sales & Service Offices:

AMETEK Mansfield & Green (North America) Tel: +1 800 527 9999 • cal.info@ametek.com

AMETEK Singapore Pte. Ltd. (Singapore) Tel: +65 6 484 2388 • aspl@ametek.com.sg

AMETEK Inc. Beijing Rep. Office (China) Tel: +86 10 8526 2111 • jofra@ametek.com.cn

> AMETEK GmbH (Germany) Tel: +49 2159 91360 • info@ametek.de

AMETEK Lloyd Instruments (UK)

Tel: +44 (0) 1489 486 404 • jofra@ametek.co.uk